A. General Information

A0	Respondent Information (Not for Publication)	
	Name:	Evelyn Krivorotova
	Title:	Institutional Research Analyst
	Office:	OPAIR
	Mailing Address:	100 Summit Lake Drive 3rd Floor
	City/State/Zip/Country:	Valhalla, NY 10595
	Phone:	9149232633
	Fax:	
	E-mail Address:	ekrivorotova@pace.edu
	Are your responses to the CDS posted for x reference on your institution's Web site?	Yes No

If yes, please provide the URL of the corresponding Web page: https://www.pace.edu/administration/strategic-initiatives/opair/university-facts-and-figures

A0A We invite you to indicate if there are items on the CDS for which you cannot use the requested analytic convention, cannot provide data for the cohort requested, whose methodology is unclear, or about which you have questions or comments in general. This information will not be published but will help the publishers further refine CDS items.

A1	Address Information		
	Name of College/University:	Pace University	
	Mailing Address:	One Pace Plaza	
	City/State/Zip/Country:	New York, NY 10038	
	Street Address (if different):		
	City/State/Zip/Country:		
	Main Phone Number:	866-722-3338	
	WWW Home Page Address:	www.pace.edu	
	Admissions Phone Number:	212-346-1323	
	Admissions Toll-Free Phone Number:	800-874-7223	
	Admissions Office Mailing Address:	One Pace Plaza	
	City/State/Zip/Country:	New York, NY 10038	
	Admissions Fax Number:	212-346-1040	
	Admissions E-mail Address:	undergraduateadmission@pace.edu	
	If there is a separate URL for your school's onlin	e application, please specify:	

https://admission.pace.edu/apply/

If you have a mailing address other than the above to which applications should be sent, please provide: 861 Bedford Road, Pleasantville, NY 10570-2799

A2 Source of institutional control (Check only one):

	Public
Х	Private

Private (nonprofit) Proprietary

A3 Classify your undergraduate institution:

Х	

Women's college A4 Academic year calendar:

Coeducational college Men's college

X	Semester Quarter Trimester 4-1-4 Continuous Differs by program (describe):	If your academic year has changed because of the COVID-19 pandemic, please indicate as other below.
_	Other (describe):	

A5 Degrees offered by your institution:

х	Certificate
	Diploma
х	Associate
	Transfer Associate
	Terminal Associate
Х	Bachelor's
Х	Postbachelor's certificate
Х	Master's
Х	Post-master's certificate
х	Doctoral degree research
х	Doctoral degree – profes
	Doctoral degree other

Certificate
Diploma
Associate
Transfer Associate
Terminal Associate
Bachelor's
Postbachelor's certificate
Master's
Post-master's certificate
Doctoral degree research/scholarship
Doctoral degree – professional practice
Destavel desuge ether

B. ENROLLMENT AND PERSISTENCE

B1 Institutional Enrollment - Men and Women

Provide numbers of students for each of the following categories as of the institution's official fall reporting date or as of <u>October 15, 2020.</u>

Note: Report students formerly designated as "first professional" in the graduate cells. For information
on

	FULL-TIME		PART-TIME	
	Men	Women	Men	Women
Undergraduates				
Degree-seeking, first-time				
freshmen	609	1,167	8	5
Other first-year, degree-seeking	144	230	15	23
All other degree-seeking	1,856	3,328	157	168
Total degree-seeking	2,609	4,725	180	196
All other undergraduates				
enrolled in credit courses	0	2	95	187
Total undergraduates	2,609	4,727	275	383
Graduate				
Degree-seeking, first-time	320	545	153	364
All other degree-seeking	584	1075	664	1104
All other graduates enrolled in				
credit courses	1	4	9	18
Total graduate	905	1624	826	1486
Total all students	3,514	6,351	1,101	1,869

Total all undergraduates	7,994
Total all graduate	4,841
GRAND TOTAL ALL STUDENTS	12,835

B2 Enrollment by Racial/Ethnic Category.

Provide numbers of undergraduate students for each of the following categories as of the institution's official fall reporting date or as of <u>October 15, 2020</u>.

• Include international students only in the category "Nonresident aliens."

Complete the "Total Undergraduates" column only if you cannot provide data for the first two columns.
 Report as your institution reports to IPEUS: persons who are hispanic should be reported only on the Hispanic line, not under any race, and persons who are non-Hispanic multi-racial should be reported

only

under	"Two o	or more	races "	

	Degree-Seeking First-Time First Year	Degree-Seeking Undergraduates (include first-time first-year)	Total Undergraduates (both degree- and non-degree- seeking)
Nonresident aliens	87	582	699
Hispanic/Latino	398	1,281	1,285
Black or African American, non-Hispanic	198	804	810
White, non-Hispanic	834	3,822	3,863
American Indian or Alaska Native, non-Hispanic	1	20	20
Asian, non-Hispanic	138	569	579
Native Hawaiian or other Pacific Islander, non-			
Hispanic	5	10	10
Two or more races, non-Hispanic	125	401	404
Race and/or ethnicity unknown	3	221	324
TOTAL	1,789	7,710	7,994

Persistence

B3 Number of degrees awarded by your institution from July 1, 2019, to June 30, 2020.

Certificate/diploma	25
Associate degrees	14
Bachelor's degrees	1932
Postbachelor's certificates	3
Master's degrees	1492
Post-Master's certificates	26
Doctoral degrees –	
research/scholarship	35
Doctoral degrees – professional	
practice	221
Doctoral degrees – other	0

B4-B21: Graduation Rates

The items in this section correspond to data elements collected by the IPEDS Web-based Data Collection System's Graduation Rate Survey (GRS).

For complete instructions and definitions of data elements, see the IPEDS GRS Forms and

 For complete instructions and definitions of data elements, see the IPEDS GRS Forms and Instructions

for the 2020-2021 Survey. https://nces.ed.gov/ipeds/use-the-data/survey-components/9/graduation-

rates In the following section for bachelor's or equivalent programs, please disaggregate the Fall 2013 and Fall 2014 cohorts (formerly CDS B4-B11) into four groups:

- Students who received a Federal Pell Grant*
- Recipients of a subsidized Stafford Loan who did not receive a Pell Grant
- Students who did not receive either a Pell Grant or a subsidized Stafford Loan
- Total (all students, regardless of Pell Grant or subsidized loan status)

*Students who received both a Federal Pell Grant and a subsidized Stafford Loan should be reported in the "Recipients of a Federal Pell Grant" column.

For each graduation rate grid below, the numbers in the first three columns for Questions A-G should sum to the cohort total in the fourth column (formerly CDS B4-B11).

For Bachelor's or Equivalent Programs

Please provide data for the Fall 2014 cohort if available. If Fall 2014 cohort data are not available, provide data for the Fall 2013 cohort.

Fall 2014 Cohort

		Recipients of a Federal Pell Grant	Recipients of a Subsidized Stafford Loan who did not receive a Pell Grant	Students who did not receive either a Pell Grant or a subsidized Stafford Loan	Total (sum of 3 columns to the left)
Α	Initial 2014 cohort of first-time, full- time, bachelor's (or equivalent) degree-seeking undergraduate students	666	526	746	1938
В	Of the initial 2014 cohort, how many did not persist and did not graduate for the following reasons: • Deceased • Permanently Disabled • Armed Forces • Foreign Aid Service of the Federal Government • Official church missions • Report Total Allowable Exclusions	0	0	0	0
С	Final 2014 cohort, after adjusting for allowable exclusions	666	526	746	1938
D	Of the initial 2014 cohort, how many completed the program in four years or less (by Aug. 31, 2018)	257	252	381	890
E	Of the initial 2014 cohort, how many completed the program in more than four years but in five years or less (after Aug. 31, 2018 and by Aug. 31, 2019)	75	42	79	196
F	Of the initial 2014 cohort, how many completed the program in more than five years but in six years or less (after Aug. 31, 2019 and by Aug. 31, 2020)	17	12	19	48
G	Total graduating within six years (sum of lines D, E, and F)	349	306	479	1134
н	Six-year graduation rate for 2014 cohort (G divided by C)	52%	58%	64%	59%

		Fall 20	13 Cohort		
		Recipients of a Federal Pell Grant	Recipients of a Subsidized Stafford Loan who did not receive a Pell Grant	Students who did not receive either a Pell Grant or a subsidized Stafford Loan	Total (sum of 3 columns to the left)
A	Initial 2013 cohort of first-time, full- time, bachelor's (or equivalent) degree-seeking undergraduate students	641	446	671	1758
В	Of the initial 2013 cohort, how many did not persist and did not graduate for the following reasons: • Deceased • Permanently Disabled • Armed Forces • Foreign Aid Service of the Federal Government • Official church missions • Report Total Allowable Exclusions	0	0	0	0
с	Final 2013 cohort, after adjusting for allowable exclusions	641	446	671	1758
D	Of the initial 2013 cohort, how many completed the program in four years or less (by Aug. 31, 2017)	228	220	333	781
E	Of the initial 2013 cohort, how many completed the program in more than four years but in five years or less (after Aug. 31, 2017 and by Aug. 31, 2018)	63	45	69	177
F	Of the initial 2013 cohort, how many completed the program in more than five years but in six years or less (after Aug. 31, 2018 and by Aug. 31, 2019)	18	5	20	43
G	Total graduating within six years (sum of lines D, E, and F)	309	270	422	1001
н	Six-year graduation rate for 2013 cohort (G divided by C)	48%	61%	63%	57%

Fall 2013 Cohort

For Two-Year Institutions

Please provide data for the **2017** cohort if available. If **2017** cohort data are not available, provide data for the **2016** cohort.

		2017 Cohort	2016 Cohort
B12	Initial cohort, total of first-time, full-time degree/certificate-seeking students:		
B13	Of the initial cohort, how many did not persist and did not graduate for the following reasons: • Death • Permanently Disability • Service in the armed forces, • Foreign aid service of the federal government • Official church missions • Report total allowable exclusions		
B14	Final cohort, after adjusting for allowable exclusions:	0	0
B15	Completers of programs of less than two years duration (total):		
B16	Completers of programs of less than two years within 150 percent of normal time:		
B17	Completers of programs of at least two but less than four years (total):		
B18	Completers of programs of at least two but less than four-years within 150 percent of normal time:		
B19	Total transfers-out (within three years) to other institutions:		
B20	Total transfers to two-year institutions:		
B21	Total transfers to four-year institutions:		

B22. Retention Rates

Report for the cohort of all full-time, first-time bachelor's (or equivalent) degree-seeking undergraduate students who entered in Fall 2019 (or the preceding summer term).

- The initial cohort may be adjusted for students who departed for the following reasons:
 - * Death
 - * Permanent Disability
 - * Service in the armed forces
 - * Foreign aid service of the federal government
 - * Official church missions
 - * No other adjustments to the initial cohort should be made.
- **B22** For the cohort of all full-time bachelor's (or equivalent) degree-seeking undergraduate students who entered your institution as freshmen in Fall 2019 (or the preceding summer term), what percentage was enrolled at your institution as of the date your institution calculates its official enrollment in Fall 2020.

73.40%

C. FIRST-TIME, FIRST-YEAR (FRESHMAN) ADMISSION

C1-C2: Applications

- C1 First-time, first-year (freshman) students: Provide the number of degree-seeking, first-time, first-year students who applied, were admitted, and enrolled (full- or part-time) in Fall 2020.
 - Include early decision, early action, and students who began studies during summer in this cohort.
 - Applicants should include only those students who fulfilled the requirements for consideration for admission (i.e., who completed actionable applications) and who have been notified of one of the following actions: admission, non-admission, placement on waiting list, or application withdrawn (by applicant or institution).
 - · Admitted applicants should include wait-listed students who were subsequently offered admission.

Total first-time, first-year (freshman) men who applied	7566
Total first-time, first-year (freshman) women who applied	17338
Total first-time, first-year (freshman) men who were admitted	6088
Total first-time, first-year (freshman) women who were admitted	14549

Total full-time, first-time, first-year (freshman) men who enrolled	609
Total part-time, first-time, first-year (freshman) men who enrolled	8

Total full-time, first-time, first-year (freshman) women who enrolled	1164
Total part-time, first-time, first-year (freshman) women who enrolled	5

C2 Freshman wait-listed students

Students who met admission requirements but whose final admission was contingent on space availability

Do you have a policy of placing students on a waiting list?

Х	Yes	No
, , , , , , , , , , , , , , , , , , ,		Х

If yes, please answer the questions below for Fall 2020 admissions:

WAITING LIST	TOTAL
Number of qualified applicants offered a place on waiting list:	
Number accepting a place on the waiting list:	
Number of wait-listed students admitted:	

Is your waiting list ranked?

If yes, do you release that information to students? Do you release that information to school counselors?

Yes	NO

Var

NIa

C3-C5: Admission Requirements

C3 High school completion requirement

Check the appropriate box to identify your high school completion requirement for degree-seeking entering students:



High school diploma is required and GED is accepted

- High school diploma is required and GED is not accepted
- High school diploma or equivalent is not required

C4 Does your institution require or recommend a general college-preparatory program for degreeseeking students?

	Require
	Recomn
Х	Neither

Recommend Neither require nor recommend

C5 Distribution of high school units required and/or recommended. Specify the distribution of academic high school course units required and/or recommended of all or most degree-seeking students using Carnegie units (one unit equals one year of study or its equivalent). If you use a different system for calculating units, please convert.

	Units	Units
	Required	Recommended
Total academic units	16	
English	4	
Mathematics	3-4	
Science		

Of these, units that must be lab	2	
Foreign language	2	
Social studies		
History	3-4	
Academic electives	2-3	
Computer Science		
Visual/Performing Arts		
Other (specify)		

C6-C7: Basis for Selection

C6 Do you have an open admission policy, under which virtually all secondary school graduates or students with GED equivalency diplomas are admitted without regard to academic record, test scores, or other qualifications? If so, check which applies:

Open admission policy as described above for all students

Open admission policy as described above for most students, butselective admission for out-of-state students selective admission to some programs other (explain):

C7 Relative importance of each of the following academic and nonacademic factors in your first-time, first-year, degree-seeking (freshman) admission decisions.

	Very Important	Important	Considered	Not Considered
Academic				
Rigor of secondary school	х			
record	^			
Class rank		Х		
Academic GPA		Х		
Standardized test scores			Х	
Application Essay	Х			
Recommendation(s)		Х		
Nonacademic				
Interview			Х	
Extracurricular activities			Х	
Talent/ability			Х	
Character/personal qualities			Х	
First generation				Х
Alumni/ae relation			Х	
Geographical residence				Х
State residency				Х
Religious affiliation/commitment				Х
Racial/ethnic status				Х
Volunteer work			Х	
Work experience			Х	
Level of applicant's interest				Х

C8: SAT and ACT Policies

Entrance exams

Does your institution make use of SAT, ACT, or SAT Subject Test scores in **admission** decisions for first-time, first-year, degree-seeking applicants?

Yes	No	
х		

C8A If yes, place check marks in the appropriate boxes below to reflect your institution's policies for use in admission for Fall 2022.

	ADMISSION				
	Require	Recommend	Require for Some	Consider if Submitted	Not Used
SAT or ACT				Х	
ACT Only					
SAT Only					
SAT and SAT Subject Tests or					
ACT					
SAT Subject Tests					Х

C8B	If your institution will make use of the ACT in admission decisions for first-time, first-year, degree-seeking applicants
	for Fall 2022 please indicate which ONE of the following applies (regardless of whether the writing score will be used
	in the admissions process):

l		
I		
ſ	Х	

ACT with writing required ACT with writing recommended

ACT with or without writing accepted

C8B If your institution will make use of the SAT in admission decisions for first-time, first-year, degree-seeking applicants for Fall 2022 please indicate which ONE of the following applies (regardless of whether the Essay score will be used in the admissions process):

V
x

SAT with Essay component required

SAT with Essay component recommended

SAT with or without Essay component accepted

C8C Please indicate how your institution will use the SAT or ACT essay component; check all that apply.

	SAT essay	ACT essay
For admission		
For placement		
For advising		
In place of an application essay		
As a validity check on the application process		
No college policy as of now	Х	Х
Not using essay component	Х	Х

C8D In addition, does your institution use applicants' test scores for academic advising?

Х	Yes
	No

C8E Latest date by which SAT or ACT scores must be received for fall-term admission Rolling Latest date by which SAT Subject Test scores must be received for fall-term admission N/A

C8F If necessary, use this space to clarify your test policies (e.g., if tests are recommended for some students, or if tests are not required of some students):

C8G Please indicate which tests your institution uses for placement (e.g., state tests):

Х	SAT
Х	ACT
Х	SAT Subject Tests
Х	AP
Х	CLEP
Х	Institutional Exam
	State Exam (specify):

C9-C12: Freshman Profile

Provide information for **ALL enrolled, degree-seeking, full-time and part-time, first-time, first-year** (freshman) students enrolled in **Fall 2020**, including students who began studies during summer, international students/nonresident aliens, and students admitted under special arrangements.

- C9 Percent and number of first-time, first-year (freshman) students enrolled in Fall 2020 who submitted national standardized (SAT/ACT) test scores.
 - Include information for ALL enrolled, degree-seeking, first-time, first-year (freshman) students who submitted test scores.
 - Do not include partial test scores (e.g., mathematics scores but not critical reading for a category of students) or combine other standardized test results (such as TOEFL) in this item.
 - Do not convert SAT scores to ACT scores and vice versa.
 - If a student submitted multiple sets of scores for a single test, report this information according to how
 you use the data. For example:
 - If you consider the highest scores from either submission, use the highest combination of scores (e.g., verbal from one submission, math from the other).
 - If you average the scores, use the average to report the scores.

	Percent	Number
Submitting SAT Scores	62%	1100
Submitting ACT Scores	15%	263

For each assessment listed below, report the score that represents the 25th percentile (the score that 25 percent of the freshman population scored at or below) and the 75th percentile score (the score that 25 percent scored at or above).

Assessment	25th Percentile	75th Percentile
SAT Composite	1080	1230
SAT Evidence-Based Reading and	540	630
Writing	540	000
SAT Math	520	610
ACT Composite	22	28
ACT Math	х	х
ACT English	х	х
ACT Writing	х	х

Percent of first-time, first-year (freshman) students with scores in each range:

Score Range	SAT Evidence- Based Reading and Writing	SAT Math
700-800	6%	5.00%
600-699	38%	29.00%
500-599	48%	56.00%
400-499	8%	10.00%
300-399	0%	0.00%
200-299	0%	0.00%
Totals should = 100%	100%	100.00%

Score Range	SAT Composite
1400-1600	3%
1200-1399	32%
1000-1199	59%
800-999	6%
600-799	0
400-599	0
Totals should = 100%	100.00%

Score Range	ACT Composite	ACT English	ACT Math
30-36	13.00%	Х	Х
24-29	52.00%	Х	Х
18-23	35.00%	Х	х
12-17	0.00%	Х	Х
6-11	0.00%	Х	Х
Below 6	0.00%	Х	Х
Totals should = 100%	100.00%	0.00%	0.00%

C10 Percent of all degree-seeking, first-time, first-year (freshman) students who had high school class rank within each of the following ranges (report information for those students from whom you collected high school rank information)

Assessment	Percent	
Percent in top tenth of high school graduating class	14.4%	
Percent in top quarter of high school graduating class	43.4%	
Percent in top half of high school graduating class	77.5%	Top half +
Percent in bottom half of high school graduating class	22.5%	bottom half = 100%
Percent in bottom quarter of high school graduating class	5.6%	
Percent of total first-time, first-year (freshmen) students who submitted		
high school class rank:	26.8%	

C11 Percentage of all enrolled, degree-seeking, first-time, first-year (freshman) students who had high school grade-point averages within each of the following ranges (using 4.0 scale). Report information only for those students from whom you collected high school GPA.

Score Range	Percent
Percent who had GPA of 4.0	0.39%
Percent who had GPA between 3.75 and 3.99	21.46%
Percent who had GPA between 3.50 and 3.74	19.22%
Percent who had GPA between 3.25 and 3.49	14.45%
Percent who had GPA between 3.00 and 3.24	18.32%
Percent who had GPA between 2.50 and 2.99	22.13%
Percent who had GPA between 2.0 and 2.49	4.03%
Percent who had GPA between 1.0 and 1.99	0.00%
Percent who had GPA below 1.0	0.00%
Totals should = 100%	100.00%

C12 Average high school GPA of all degree-seeking, first-time, first-year (freshman) students who submitted GPA:	88.1
Percent of total first-time, first-year (freshman) students who submitted high school GPA:	99.94%

C13-C20: Admission Policies

C13 Application Fee

If your institution has waived its application fee for the Fall 2021 admission cycle please select no.

	Yes	No
Does your institution have an application fee?	х	
Amount of application fe	\$50	-
	Yes	No
Can it be waived for applicants with financial need?	х	

*If you have an application fee and an on-line application option, please indicate policy for students who apply on-line:

Х	

Reduced

Same fee Free

Yes	No
x	

C14 Application closing date

	Yes	No
Does your institution have an application closing date?	x	
	1	

	Date
*Application closing date (fall)	3/15
*Priority Date	3/15

Can on-line application fee be waived for applicants with financial need?

	Yes	No	
C15 Are first-time, first-year students accepted for terms other than the fall?	х		
C16 Notification to applicants of admission decision sent (fill in one only,)		
X *On a rolling basis beginning By (date): Other:			
C17 Reply policy for admitted applicants (fill in one only)			
X Must reply by (date): May-01 No set date	d thereafter		
Deadline for housing deposit (MMD <u>D):</u> *Amount of housing deposit: 400			
*Refundable if student does not enroll?			
Yes, in full X Yes, in part No			
C18 Deferred admission	Vaa	Na	
Does your institution allow students to postpone enrollment after admission?	Yes x	No	
If yes, maximum period of postponeme			
C19 Early admission of high school students	Yes	No	
Does your institution allow high school students to enroll as full-time, first-time, first-year (freshman) students one year or more before high school graduation?		x	
C20 Common Application: Question removed from CDS. (Initiated during 2	006-2007 cycle)		

C21-C22: Early Decision and Early Action Plans

C21 Early Decision


Does your institution offer an early decision plan (an admission plan that permits students to apply and be notified of an admission decision well in advance of the regular notification date and that asks students to commit to attending if accepted) for first-time, first-year (freshman) applicants for fall enrollment?

*If "yes," please complete the following:

*First or only early decision plan closing date *First or only early decision plan notification date Other early decision plan closing date Other early decision plan notification date

*For the Fall 2020 entering class:

Number of early decision applications received by your institution Number of applicants admitted under early decision plan Please provide significant details about your early decision plan:







C22 Early action

Do you have a nonbinding early action plan whereby students are notified of an admission decision well in advance of the regular notification date but do not have to commit to attending your college?



*If "yes," please complete the following: Early action closing date Early action notification o			
		Yes	No
Is your early action plan a "restrictive" plan under students from applying to other early plans?	which you limit		x

D. TRANSFER ADMISSION

D1-D2: Fall Applicants

D1 Does your institution enroll transfer students? (If no, please skip to Section E) If yes, may transfer students earn advanced standing credit by transferring credits earned from course work

completed at other colleges/universities?

Yes	No
х	
х	

D2 Provide the number of students who applied, were admitted, and enrolled as degree-seeking transfer students in <u>Fall 2020.</u>


	Applicants	Admitted Applicants	Enrolled Applicants
Men	762	523	159
Women	1,707	965	256
Total	2,469	1,488	415

D3-D11: Application for Admission

D3 Indicate terms for which transfers may enroll:



D4 Must a transfer applicant have a minimum number of credits completed or else must apply as an entering freshman?



*If yes, what is the minimum number of credits and the unit of measure?

32 Credits

D5 Indicate all items required of transfer students to apply for admission:

	Required of All	Recommended of All	Recommended of Some	Required of Some	Not Required
High school transcript				х	
College transcript(s)	х				
Essay or personal statement	х				
Interview		х			
*Standardized test scores				х	
Statement of good standing from prior institution(s)					x

- **D6** *If a minimum high school grade point average is required of transfer applicants, specify (on a 4.0 scale):
- **D7** *If a minimum college grade point average is required of transfer applicants, specify (on a 4.0 scale):


2.5

D8 List any other application requirements specific to transfer applicants:

D9 List application priority, closing, notification, and candidate reply dates for transfer students. If applications are reviewed on a continuous or rolling basis, place a check mark in the "Rolling admission" column.

D9		Priority Date	Closing Date	Notification Date	Reply Date	Rolling Admission
D9	Fall	2/1			5/1	
D9	Winter					
D9	Spring		1/12		1/1	
D9	Summer					

D10 *Does an open admission policy, if reported, apply to transfer students?



Yes

No

- **D19** Maximum number of credits or courses that may be transferred based on military education evaluated by the American Council on Education (ACE):
- D20 Maximum number of credits or courses that may be transferred based on Department of Defense supported prior learning assessments (College Level Examination Program (CLEP) or DANTES Subject Standardized Tests (DSST)):

30	Semester Credit
Yes	No
x	

Number

Number

Unit Type

Semester

Credit

Unit Type

D21 Are the military/veteran credit transfer policies published on your website?

If yes, please provide the URL where the policy can be located: <u>https://www.pace.edu/veterans</u>

D22 Describe other military/veteran transfer credit policies unique to your institution:

E. ACADEMIC OFFERINGS AND POLICIES

E1 Special study options: Identify those programs available at your institution. Refer to the glossary for definitions.

x Accelerated program x Cooperative education program x Cross-registration x Distance learning x Double major x Dual enrollment
xCross-registrationxDistance learningxDouble major
xDistance learningxDouble major
x Double major
x Dual enrollment
2 Budi officiation
x English as a Second Language (ESL)
Exchange student program (domestic)
External degree program
x Honors Program
x Independent study
x Internships
Liberal arts/career combination
Student-designed major
x Study abroad
x Teacher certification program
Weekend college
Other (specify):

E2 Has been removed from the CDS.

E3 Areas in which all or most students are required to complete some course

	work prior to graduation:				
х	Arts/fine arts				
х	Computer literacy				
х	English (including composition)				
Х	Foreign languages				
х	History				
Х	Humanities				
Х	Mathematics				
х	Philosophy				
Х	Sciences (biological or physical)				
х	Social science				
х	Other (describe):				

F. STUDENT LIFE

F1 Percentages of first-time, first-year (freshman) degree-seeking students and degreeseeking undergraduates enrolled in Fall 2020 who fit the following categories:

	-	-
	First-time, first- year (freshman) students	Undergraduates
Percent who are from out of state (exclude international/nonresident aliens from the numerator and denominator)	50%	48%
*Percent of men who join fraternities	0%	12.3%
*Percent of women who join sororities	0%	11.1%
Percent who live in college-owned, -operated, or - affiliated housing	53%	29%
Percent who live off campus or commute	47%	71%
Percent of students age 25 and older	0.5%	7.4%
Average age of full-time students	18	20
Average age of all students (full- and part-time)	18	21

F2 *Activities offered. Identify those programs available at your institution.

х	Campus Ministries
х	Choral groups
х	Concert band
х	Dance
Х	Drama/theater
х	International Student Organization
	Jazz band
Х	Literary magazine
	Marching band
Х	Model UN
Х	Music ensembles
	Musical theater
	Opera
	Pep band
х	Radio station
Х	Student government
Х	Student newspaper
х	Student-run film society
	Symphony orchestra
Х	Television station
х	Yearbook

F3 ROTC (program offered in cooperation with Reserve Officers' Training Corps)

	On Campus	At Cooperating Institution	Name of Cooperating Institution
Army ROTC is offered:		Х	Fordham University and St.
Naval ROTC is offered:			
Air Force ROTC is offered:		х	Manhattan College

F4 *Housing: Check all types of college-owned, -operated, or -affiliated housing available for undergraduates at your institution.

Х	
х	
Х	
х	

Coed dorms Men's dorms Women's dorms

Apartments for married students Apartments for single students Special housing for disabled

Fraternity/sorority housing Cooperative housing Theme housing Wellness housing Other housing options

Special housing for international students

G. ANNUAL EXPENSES

G0 *Please provide the URL of your institution's net price calculator:

https://www.pace.edu/admission-aid/undergraduate-admission/freshman/net-price-calculator

Provide 2021-2022 academic year costs of attendance for the following categories that are applicable to your institution.

Check here if your institution's 2021-2022 academic year costs of attendance are not available at this time and provide an approximate date (i.e., month/day) when your institution's final 2021-2022 academic year costs of attendance will be available:

G1 Undergraduate full-time tuition, required fees, room and board

List the typical tuition, required fees, and room and board for a full-time undergraduate student for the **FULL 2021-2022** academic year. (30 semester hours or 45 quarter hours for institutions that derive annual tuition by multiplying credit hour cost by number of credits).

- A full academic year refers to the period of time generally extending from September to June; usually equated to two semesters, two trimesters, three quarters, or the period covered by a four-one-four plan.
- Room and board is defined as double occupancy and 19 meals per week or the maximum meal plan.
- **Required fees** include only charges that all full-time students must pay that are **not** included in tuition (e.g., registration, health, or activity fees.)
- Do not include optional fees (e.g., parking, laboratory use).

	First-Year	Undergraduates
PRIVATE INSTITUTIONS		
Tuition:	\$45,832	\$45,832
PUBLIC INSTITUTIONS		
Tuition: In-district		
Tuition: In-state (out-of-district):		
Tuition: Out-of-state:		
Tuition: Non-resident alien		
FOR ALL INSTITUTIONS		
Required Fees	\$1,852	\$1,852
Room and Board (on-campus):	\$19,380	\$19,380
Room Only (on-campus):	\$16,326	\$16,326
Board Only (on-campus meal plan):	\$3,920	\$3,920

Comprehensive tuition and room and board fee (if your college cannot provide separate tuition and room and board fees):

Other:

G

- G2
 Number of credits per term a student can take for the stated full-time tuition.
 Minimum
 Maximum
- **G3** Do tuition and fees vary by year of study (e.g., sophomore, junior, senior)?
- **G4** *Do tuition and fees vary by undergraduate instructional program?

If yes, what percentage of full-time undergraduates pay more than the tuition and fees reported in G1?

2.30%

Yes

No

х

G5 Provide the estimated expenses for a typical full-time undergraduate student:

	Residents	Commuters (living at home)	Commuters (not living at home)
Books and supplies:	\$800	\$800	\$800
Room only:			
Board only:		\$510	
Room and board total*			\$16,333
Transportation:	\$600	\$1,350	\$1,350
Other expenses:	\$1,340	\$4,750	\$6,158

* If your college cannot provide separate room and board figures for commuters not living at home

G6 Undergraduate per-credit-hour charges (tuition only):

PRIVATE INSTITUTIONS:	\$1,314.00
PUBLIC INSTITUTIONS:	
In-district:	
In-state (out-of-district):	
Out-of-state:	
NONRESIDENT ALIENS:	\$1,314.00

	H. FINANCI	AL AID		
P	lease refer to the following financial aid defin	nitions when co	ompleting Secti	on H.
A	warded aid: The dollar amounts offered to financial	aid applicants.		
	inancial aid applicant: Any applicant who submits a pplications/forms, such as the FAFSA.	any one of the ins	titutionally require	d financial aid
u	idebtedness: Aggregate dollar amount borrowed th nsubsidized, private, etc.; excluding parent loans) w tudent loans co-signed by a parent are assumed to	hile the student w	as enrolled at an i	institution.
	nstitutional scholarships and grants: Endowed sc hich the institution determines the recipient.	holarships, annua	I gifts and tuition t	funded grants for
	inancial need: As determined by your institution usi wn standards.	ing the federal me	thodology and/or	your institution's
s	eed-based aid: College-funded or college-administro ources for which a student must have financial need istitutional student aid (grants, jobs, and loans).			
	eed-based scholarship or grant aid: Scholarships ources for which a student must have financial need	-	institutional, state	, federal, or other
	eed-based self-help aid: Loans and jobs from insti tudent must demonstrate financial need to qualify.	tutional, state, feo	leral, or other sou	rces for which a
in av re	on-need-based scholarship or grant aid: Scholars istitutional, state, federal, or other sources (including warded solely on the basis of academic achievemer eporting questions H1 and H2, non-need-based aid t eed-based aid.	unrestricted func it, merit, or any ot	ds or gifts and enc her non-need-bas	lowment income) ed reason. When
	Note: Suggested order of precedence for c			I-based:
	1. Non-need institutional grants	6. Non-need outs	0	
_	2. Non-need tuition waivers	7. Non-need stud		
╞	3. Non-need athletic awards	8. Non-need pare		
-	4. Non-need federal grants 5. Non-need state grants	9. Non-need worl	к 	
	5. Non-need state grants	·		
	on-need-based self-help aid: Loans and jobs from tudent need not demonstrate financial need to qualif		e, or other source:	s for which a
st P		y. lender such as a	bank, credit unior	n or private
St P le E St	tudent need not demonstrate financial need to qualif rivate student loans: A nonfederal loan made by a	y. lender such as a tion, less any final d grants received t scholarships). T	bank, credit unior ncial aid received from outside (priv he institution may	n or private vate) sources that process
P le st pa	tudent need not demonstrate financial need to qualif rivate student loans: A nonfederal loan made by a ender used to pay for up to the annual cost of educar xternal scholarships and grants: Scholarships an tudents bring with them (e.g., Kiwanis, National Meri	y. lender such as a tion, less any final d grants received t scholarships). T determining the re	bank, credit unior ncial aid received from outside (priv he institution may ecipient or the dol	n or private vate) sources that process lar amount
st P le st p; W in	tudent need not demonstrate financial need to qualif rivate student loans: A nonfederal loan made by a inder used to pay for up to the annual cost of educar xternal scholarships and grants: Scholarships an tudents bring with them (e.g., Kiwanis, National Meri aperwork to receive the dollars, but it has no role in /ork study and employment: Federal and state wo istitution in financial aid awards.	y. lender such as a tion, less any finar d grants received t scholarships). T determining the re rk study aid, and a	bank, credit unior ncial aid received from outside (priv he institution may ecipient or the dol any employment p	n or private vate) sources that process ar amount backaged by your
st P le st p; W in	tudent need not demonstrate financial need to qualif rivate student loans: A nonfederal loan made by a ender used to pay for up to the annual cost of educar xternal scholarships and grants: Scholarships an tudents bring with them (e.g., Kiwanis, National Meri aperwork to receive the dollars, but it has no role in /ork study and employment: Federal and state wo	y. lender such as a tion, less any finar d grants received t scholarships). T determining the re rk study aid, and a	bank, credit unior ncial aid received from outside (priv he institution may ecipient or the dol any employment p	n or private vate) sources that process ar amount backaged by your
P le st participant	tudent need not demonstrate financial need to qualif rivate student loans: A nonfederal loan made by a inder used to pay for up to the annual cost of educar xternal scholarships and grants: Scholarships an tudents bring with them (e.g., Kiwanis, National Meri aperwork to receive the dollars, but it has no role in /ork study and employment: Federal and state wo istitution in financial aid awards. O NOT INCLUDE ANY AID RELATED TO THE CA	y. lender such as a tion, less any finar d grants received t scholarships). T determining the re rk study aid, and a	bank, credit unior ncial aid received from outside (priv he institution may ecipient or the dol any employment p	n or private vate) sources that process ar amount backaged by your
st P le st p; m in D	tudent need not demonstrate financial need to qualif rivate student loans: A nonfederal loan made by a inder used to pay for up to the annual cost of educar xternal scholarships and grants: Scholarships an tudents bring with them (e.g., Kiwanis, National Meri aperwork to receive the dollars, but it has no role in /ork study and employment: Federal and state wo istitution in financial aid awards.	y. lender such as a tion, less any finar d grants received t scholarships). T determining the re rk study aid, and a	bank, credit unior ncial aid received from outside (priv he institution may ecipient or the dol any employment p	n or private vate) sources that process ar amount backaged by your
St P le St pa in D M In D C C C C C C C C C C C C C C C C C C	tudent need not demonstrate financial need to qualif rivate student loans: A nonfederal loan made by a inder used to pay for up to the annual cost of educar xternal scholarships and grants: Scholarships an tudents bring with them (e.g., Kiwanis, National Meri aperwork to receive the dollars, but it has no role in /ork study and employment: Federal and state wo istitution in financial aid awards. O NOT INCLUDE ANY AID RELATED TO THE CA id Awarded to Enrolled Undergraduates nter total dollar amounts awarded to enrolled full-tin ndergraduates (using the same cohort reported in ndergraduates) in the following categories.	y. lender such as a tion, less any finan d grants received t scholarships). T determining the re rk study aid, and a RES ACT OR UN RES ACT OR UN ne and less than for CDS Question F	bank, credit unior ncial aid received from outside (priv he institution may ecipient or the dol any employment p IQUE THE COVII IQUE THE COVII full-time degree-se 31, "total degree	n or private rate) sources that process lar amount backaged by your D-19 PANDEMIC ceking -seeking"
St le St pa St pa St P St P St P St P St P St P St St P St St St St St St St St St St St St St	tudent need not demonstrate financial need to qualif rivate student loans: A nonfederal loan made by a inder used to pay for up to the annual cost of educar xternal scholarships and grants: Scholarships an tudents bring with them (e.g., Kiwanis, National Meri aperwork to receive the dollars, but it has no role in /ork study and employment: Federal and state wo istitution in financial aid awards. O NOT INCLUDE ANY AID RELATED TO THE CA id Awarded to Enrolled Undergraduates nter total dollar amounts awarded to enrolled full-tin indergraduates (using the same cohort reported in ndergraduates) in the following categories. If the data being reported are final figures for the use the 2019-2020 academic year's CDS Questic	y. lender such as a tion, less any finan d grants received t scholarships). The determining the re- rk study aid, and a RES ACT OR UN ne and less than for CDS Question E 2019-2020 acade in B1 cohort.	bank, credit unior ncial aid received from outside (priv he institution may ecipient or the dol any employment p IQUE THE COVII IQUE THE COVII full-time degree-se 31, "total degree mic year (see the	n or private rate) sources that process lar amount backaged by your D-19 PANDEMIC eeking -seeking" next item below),
St P le St pa St in D C C C C C C C C C C C C C C C C C C	tudent need not demonstrate financial need to qualif rivate student loans: A nonfederal loan made by a inder used to pay for up to the annual cost of educar xternal scholarships and grants: Scholarships an tudents bring with them (e.g., Kiwanis, National Meri aperwork to receive the dollars, but it has no role in /ork study and employment: Federal and state wo istitution in financial aid awards. O NOT INCLUDE ANY AID RELATED TO THE CA id Awarded to Enrolled Undergraduates nter total dollar amounts awarded to enrolled full-tim ndergraduates (using the same cohort reported in ndergraduates) in the following categories. If the data being reported are final figures for the use the 2019-2020 academic year's CDS Questic Include aid awarded to international students (i.e. Aid that is non-need-based but that was used to r column.	y. lender such as a tion, less any final d grants received t scholarships). Ti determining the re- rk study aid, and a RES ACT OR UN ne and less than for CDS Question E 2019-2020 acade on B1 cohort. , those not qualify meet need should	bank, credit unior ncial aid received from outside (priv he institution may ecipient or the doll any employment p IQUE THE COVII Full-time degree-se B1, "total degree mic year (see the ving for federal aid be reported in the	n or private rate) sources that process lar amount backaged by your D-19 PANDEMIC eeking -seeking" next item below), i).
Stiller Plessing Stiller VM in D A C C C C C C C C C C C C C C C C C C	tudent need not demonstrate financial need to qualif rivate student loans: A nonfederal loan made by a inder used to pay for up to the annual cost of educar xternal scholarships and grants: Scholarships an tudents bring with them (e.g., Kiwanis, National Meri aperwork to receive the dollars, but it has no role in /ork study and employment: Federal and state wo istitution in financial aid awards. O NOT INCLUDE ANY AID RELATED TO THE CA id Awarded to Enrolled Undergraduates nter total dollar amounts awarded to enrolled full-tim ndergraduates (using the same cohort reported in ndergraduates) in the following categories. If the data being reported are final figures for the use the 2019-2020 academic year's CDS Questic Include aid awarded to international students (i.e. Aid that is non-need-based but that was used to reformed to reform	y. lender such as a tion, less any final d grants received t scholarships). Ti determining the re- rk study aid, and a RES ACT OR UN ne and less than for CDS Question E 2019-2020 acade on B1 cohort. , those not qualify neet need should g categories of aic	bank, credit unior ncial aid received from outside (priv he institution may ecipient or the doll any employment p IQUE THE COVII IQUE THE COVII Full-time degree-se 31, "total degree mic year (see the ring for federal aid be reported in the t to cover need, se	n or private rate) sources that process lar amount backaged by your D-19 PANDEMIC eeking -seeking" next item below), i). e need-based aid ee the entry for
St P le St pi in P V in E U U U U U	tudent need not demonstrate financial need to qualif rivate student loans: A nonfederal loan made by a inder used to pay for up to the annual cost of educar xternal scholarships and grants: Scholarships an tudents bring with them (e.g., Kiwanis, National Meri aperwork to receive the dollars, but it has no role in /ork study and employment: Federal and state wo istitution in financial aid awards. O NOT INCLUDE ANY AID RELATED TO THE CA id Awarded to Enrolled Undergraduates nter total dollar amounts awarded to enrolled full-tin ndergraduates (using the same cohort reported ir ndergraduates) in the following categories. If the data being reported are final figures for the use the 2019-2020 academic year's CDS Questic Include aid awarded to international students (i.e. Aid that is non-need-based but that was used to r column. For a suggested order of precedence in assigning non-	y. lender such as a tion, less any final d grants received t scholarships). Ti determining the re- rk study aid, and a RES ACT OR UN ne and less than for CDS Question E 2019-2020 acade on B1 cohort. , those not qualify neet need should g categories of aic	bank, credit unior ncial aid received from outside (priv he institution may ecipient or the doll any employment p IQUE THE COVII IQUE THE COVII Full-time degree-se 31, "total degree mic year (see the ring for federal aid be reported in the t to cover need, se	n or private rate) sources that process lar amount backaged by your D-19 PANDEMIC eeking -seeking" next item below), i). e need-based aid ee the entry for

	Which needs-analysis methodology does your institu	tion use in awardir	ng institutional aid	? (Formerly H3)			
V	Fodovol wooth odology (FM)						
Х	Federal methodology (FM) Institutional methodology (IM)						
	Both FM and IM						
		<u> </u>		Non-need-			
			Need-based	based			
			(Include non- need-based aid	(Exclude non-			
			use to meet	need-based aid			
			need.)	use to meet			
		1	need.)	need.)			
	Scholarships/Grants		¢10.011.000				
	Federal	institution is	\$12,311,666				
	State all states, not only the state in which your located		\$4,730,602	\$153,950			
	Institutional: Endowed scholarships, annual gif						
	funded grants, awarded by the college, excludin	g athletic aid and					
	tuition waivers (which are reported below).		\$120,896,821	\$53,909,776			
	Scholarships/grants from external sources (e	e.g. Kiwanis,					
	National Merit) not awarded by the college		\$3,021,081	\$3,387,054			
	Total Scholarships/Grants		\$140,960,169	\$57,450,780			
	Self-Help						
	Student loans from all sources (excluding paren	t loans)	\$30,283,222	\$15,226,709			
	Federal Work-Study		\$1,669,036				
	State and other (e.g., institutional) work-study/er	\$ 0					
	Excludes Federal Work-Study captured above.) Total Self-Help	\$0 \$31,952,258	\$15,226,709				
	Parent Loans		\$18,237,519	\$17,083,068			
	Tuition Waivers		φ10,207,010	ψ17,000,000			
	Note: Reporting is optional. Report tuition waivers in						
	choose to report them. Do not report tuition waivers	\$1,852,982	\$3,106,163				
	Athletic Awards	\$1,331,274	\$1,220,595				
			¢ 1,00 1,21 1	¢.,==0,000			
H2	Number of Enrolled Students Awarded Aid: List the number of degree-seeking full-time and less-than-						
	full-time undergraduates who applied for and were awarded financial aid from any source.						
		u nom any source	-				
1	 Aid that is non-need-based but that was used 		-				
	 Aid that is non-need-based but that was used based aid. 		-				
	based aid.	to meet need sho	ould be counted a				
	 based aid. Numbers should reflect the cohort awarded the d 	to meet need sho	build be counted a	as need-			
	based aid.	to meet need sho ollars reported in l nore than one row,	build be counted a	as need-			
	 based aid. <u>Numbers should reflect the cohort awarded the d</u> In the chart below, students may be counted in m 	to meet need sho ollars reported in I nore than one row, es.	H1. and full-time frest	nmen			
	 based aid. Numbers should reflect the cohort awarded the d In the chart below, students may be counted in m should also be counted as full-time undergraduat 	to meet need sho ollars reported in I nore than one row, es.	H1. and full-time frest	nmen ndemic.			
	 based aid. Numbers should reflect the cohort awarded the d In the chart below, students may be counted in m should also be counted as full-time undergraduat 	to meet need sho ollars reported in l nore than one row, es. Act or unique to First-time Full-	H1. and full-time frest the COVID-19 pa Full-time	nmen ndemic. Less Than			
	 based aid. Numbers should reflect the cohort awarded the d In the chart below, students may be counted in m should also be counted as full-time undergraduat 	to meet need sho ollars reported in I nore than one row, es. Act or unique to	H1. and full-time frest	nmen ndemic.			
	based aid. Numbers should reflect the cohort awarded the d In the chart below, students may be counted in m should also be counted as full-time undergraduat Do NOT include any aid related to the CARES A	to meet need sho ollars reported in l nore than one row, es. Act or unique to First-time Full- time Freshmen	And full-time fresh and full-time fresh the COVID-19 pa Full-time Undergrad (Incl. Fresh)	as need- nmen ndemic. Less Than Full-time Undergrad			
	 based aid. Numbers should reflect the cohort awarded the d In the chart below, students may be counted in m should also be counted as full-time undergraduat Do NOT include any aid related to the CARES 	to meet need sho ollars reported in l nore than one row, es. Act or unique to First-time Full-	the COVID-19 pa Full-time Full-time Undergrad	as need- nmen ndemic. Less Than Full-time			
	based aid. Numbers should reflect the cohort awarded the d In the chart below, students may be counted in m should also be counted as full-time undergraduat Do NOT include any aid related to the CARES A	to meet need sho ollars reported in I nore than one row, es. Act or unique to First-time Full- time Freshmen 1773	H1. and full-time frest the COVID-19 pa Full-time Undergrad (Incl. Fresh) 7334	as need- nmen ndemic. Less Than Full-time Undergrad 376			
	 based aid. Numbers should reflect the cohort awarded the d In the chart below, students may be counted in m should also be counted as full-time undergraduat Do NOT include any aid related to the CARES A Number of degree-seeking undergraduate students (CDS Item B1 if reporting on Fall 2020 cohort) 	to meet need sho ollars reported in l nore than one row, es. Act or unique to First-time Full- time Freshmen	And full-time fresh and full-time fresh the COVID-19 pa Full-time Undergrad (Incl. Fresh)	as need- nmen ndemic. Less Than Full-time Undergrad			
	 based aid. Numbers should reflect the cohort awarded the d In the chart below, students may be counted in m should also be counted as full-time undergraduat Do NOT include any aid related to the CARES A Number of degree-seeking undergraduate students (CDS Item B1 if reporting on Fall 2020 cohort) B Number of students in line a who applied for need-based financial aid C Number of students in line b who were determined to 	to meet need sho ollars reported in I nore than one row, es. Act or unique to First-time Full- time Freshmen 1773	H1. and full-time frest the COVID-19 pa Full-time Undergrad (Incl. Fresh) 7334	as need- nmen ndemic. Less Than Full-time Undergrad 376			
	 based aid. Numbers should reflect the cohort awarded the d In the chart below, students may be counted in m should also be counted as full-time undergraduat Do NOT include any aid related to the CARES A Number of degree-seeking undergraduate students (CDS Item B1 if reporting on Fall 2020 cohort) B Number of students in line a who applied for need-based financial aid C Number of students in line b who were determined to have financial need D Number of students in line c who were awarded any 	to meet need sho ollars reported in l nore than one row, es. Act or unique to First-time Full- time Freshmen 1773 1586	H1. and full-time fresh the COVID-19 pa Full-time Undergrad (Incl. Fresh) 7334 5616	as need- nmen ndemic. Less Than Full-time Undergrad 376 135			
	 based aid. Numbers should reflect the cohort awarded the d In the chart below, students may be counted in m should also be counted as full-time undergraduat Do NOT include any aid related to the CARES A Number of degree-seeking undergraduate students (CDS Item B1 if reporting on Fall 2020 cohort) B Number of students in line a who applied for need- based financial aid C Number of students in line b who were determined to have financial need D Number of students in line c who were awarded any financial aid E Number of students in line d who were awarded any 	to meet need sho ollars reported in 1 nore than one row, es. Act or unique to First-time Full- time Freshmen 1773 1586 1343 1343	H1. and full-time frest the COVID-19 pa Full-time Undergrad (Incl. Fresh) 7334 5616 4907 4895	as need- nmen ndemic. Less Than Full-time Undergrad 376 135 135 117 100			
	 based aid. Numbers should reflect the cohort awarded the d In the chart below, students may be counted in m should also be counted as full-time undergraduat Do NOT include any aid related to the CARES A Number of degree-seeking undergraduate students (CDS Item B1 if reporting on Fall 2020 cohort) B Number of students in line a who applied for need-based financial aid C Number of students in line b who were determined to have financial need D Number of students in line c who were awarded any financial aid E Number of students in line d who were awarded any need-based scholarship or grant aid 	to meet need sho ollars reported in l nore than one row, es. Act or unique to First-time Full- time Freshmen 1773 1586 1343 1343 1343	H1. and full-time fresh the COVID-19 pa Full-time Undergrad (Incl. Fresh) 7334 5616 4907 4895 4831	as need- nmen ndemic. Less Than Full-time Undergrad 376 135 117 100 62			
	 based aid. Numbers should reflect the cohort awarded the d In the chart below, students may be counted in m should also be counted as full-time undergraduat Do NOT include any aid related to the CARES A Number of degree-seeking undergraduate students (CDS Item B1 if reporting on Fall 2020 cohort) B Number of students in line a who applied for needbased financial aid C Number of students in line b who were determined to have financial need D Number of students in line c who were awarded any financial aid F Number of students in line d who were awarded any need-based self-help aid 	to meet need sho ollars reported in 1 nore than one row, es. Act or unique to First-time Full- time Freshmen 1773 1586 1343 1343	H1. and full-time frest the COVID-19 pa Full-time Undergrad (Incl. Fresh) 7334 5616 4907 4895	as need- nmen ndemic. Less Than Full-time Undergrad 376 135 135 117 100			
	 based aid. Numbers should reflect the cohort awarded the d In the chart below, students may be counted in m should also be counted as full-time undergraduat Do NOT include any aid related to the CARES Do NOT include any aid related to the CARES CDS Item B1 if reporting on Fall 2020 cohort) B Number of students in line a who applied for need-based financial aid C Number of students in line b who were determined to have financial need D Number of students in line c who were awarded any financial aid F Number of students in line d who were awarded any need-based scholarship or grant aid G Number of students in line d who were awarded any need-based scholarship or grant aid 	to meet need sho ollars reported in l nore than one row, es. Act or unique to First-time Full- time Freshmen 1773 1586 1343 1343 1343	H1. and full-time fresh the COVID-19 pa Full-time Undergrad (Incl. Fresh) 7334 5616 4907 4895 4831	as need- nmen ndemic. Less Than Full-time Undergrad 376 135 117 100 62			
	 based aid. Numbers should reflect the cohort awarded the d In the chart below, students may be counted in m should also be counted as full-time undergraduat Do NOT include any aid related to the CARES A Number of degree-seeking undergraduate students (CDS Item B1 if reporting on Fall 2020 cohort) B Number of students in line a who applied for need-based financial aid C Number of students in line b who were determined to have financial need D Number of students in line c who were awarded any financial aid F Number of students in line d who were awarded any need-based self-help aid G Number of students in line d who were awarded any need-based self-help aid 	to meet need sho ollars reported in 1 nore than one row, es. Act or unique to First-time Full- time Freshmen 1773 1586 1343 1343 1343 984	H1. and full-time fresh the COVID-19 pa Full-time Undergrad (Incl. Fresh) 7334 5616 4907 4895 4831 3591	as need- nmen ndemic. Less Than Full-time Undergrad 376 135 117 100 62 79			

			1	r	
1	On average, the percentage of need that was met of				
	students who were awarded any need-based aid.				
	Exclude any aid that was awarded in excess of need as	75.0%	74.0%	32.0%	
	well as any resources that were awarded to replace	101070		02.070	
	EFC (PLUS loans, unsubsidized loans, and private				
	alternative loans)				
J	The average financial aid package of those in line d .				
	Exclude any resources that were awarded to replace	\$ 35,929	\$ 34,558	\$ 6,813	
	EFC (PLUS loans, unsubsidized loans, and private	φ 00,020	φ 04,000	φ 0,010	
	alternative loans)				
к	Average need-based scholarship and grant award of	\$ 30,759	\$ 29,750	\$ 6,778	
	those in line e	φ 00,700	φ 23,730	φ 0,110	
L					
	loans, unsubsidized loans, and private alternative loans)	\$ 4,156	\$ 4,634	\$ 4,022	
	of those in line f				
Μ	Average need-based loan (excluding PLUS loans,				
	unsubsidized loans, and private alternative loans) of	\$ 3,437	\$ 4,276	\$ 3,937	
	those in line f who were awarded a need-based loan	φ 3,437	φ 4,270	φ 3,937	
2A N	umber of Enrolled Students Awarded Non-need-I	based Scholarsh	ips and Grants:	List the number	
	f degree-seeking full-time and less-than-full-time und				
	ere awarded institutional non-need-based scholarsh				
vv					
•	Numbers should reflect the cohort awarded the do				
•	In the chart below, students may be counted in m	ore than one row,	, and full-time fres	hmen should	
a	lso be				
•	Do NOT include any aid related to the CARES	Act or unique to	the COVID-19 pa	ndemic.	
	· · · · · · · · · · · · · · · · · · ·				
		First-time	Full-time	Less Than	
		Full-time	Undergrad	Full-time	
		Freshmen	(Incl. Fresh.)	Undergrad	
Ν	Number of students in line a who had no financial need				
	and who were awarded institutional non-need-based	404	0004	45	
	scholarship or grant aid (exclude those who were	401	2004	15	
	awarded athletic awards and tuition benefits)				
0	Average dollar amount of institutional non-need-based				
Ũ	scholarship and grant aid awarded to students in line n	\$ 24,996	\$ 22,738	\$ 11,960	
		φ 21,000	φ 22,700	φ 11,000	
Р	Number of students in line a who were awarded an				
· ·	institutional non-need-based athletic scholarship or	15	59	0	
	grant	10		0	
0	Average dollar amount of institutional non-need-based				
Q	athletic scholarships and grants awarded to students in	\$ 10,517	\$ 9.113	\$ 0	
	line p	φ 10,317	φ 9,113	φU	
	Note: These are the graduates and loan types t	o include and ex	clude in order to	fill out CDS H4	
	and H5.				
	Include:				
	2020 undergraduate class: all students who st	orted at your insti	tution on first time	students and	
				Suuchis anu	
	received a bachelor's degree between July 1, 2				
	 Only loans made to students who borrowed who have a students who have a s	nile enrolled at yo	ur institution.		
	Co-signed loans.				
	Exclude				
+	Students who transferred in.				
	Money borrowed at other institutions.				
	Parent loans				
	Students who did not graduate or who graduat	ted with another d	egree or certificat	e (but no	
	bachelor's degree).		-		
	Any aid related to the CARE Act or unique t	the COVID-19 na	ndemic.		
	the second of the entry for or unique t				
	rovide the number of students in the 2020 and in	araduata alaan	who otoriad at	<u> </u>	
	rovide the number of students in the 2020 under	•			
-	our institution as first-time students and received		•	1329	
J	uly 1, 2019 and June 30, 2020. Exclude students	who transferred	into your		
ir	nstitution.				

		nber and percent of students in class (defined ir r loan sources, and the average (or mean) amou		owing from feder	al, non-federal,	
Т	he	"Average per-undergraduate-borrower cumulative	principal borrowed			
		mation about student borrowing from federal and n numbers, percentages, and averages for each row				
or	ner	numbers, percentages, and averages for each row	should be based	only on the loan s	ource specified	
tl		particular row. For example, the federal loans avera ral loans and the private loans average (row e) sho	• • •		U U	
	Source/Type of Loan		Number in the class (defined in H4 above) who borrowed from the types of loans specified in the first column	Percent of the class (defined above) who borrowed from the types of loans specified in the first column (nearest 1%)	Average per- undergraduate- borrower cumulative principal borrowed from the types of loans specified in the first column (nearest \$1)	
	A	Any loan program: Federal Perkins, Federal Stafford Subsidized and Unsubsidized, institutional, state, private loans that your institution is aware of, etc. Include both Federal Direct Student Loans and Federal Family Education Loans.	864	65.00%	\$37,892	
	в	Federal loan programs: Federal Perkins, Federal Stafford Subsidized and Unsubsidized. Include both Federal Direct Student Loans and Federal Family Education Loans.	854	64.00%	\$25,955	
	С	Institutional loan programs.	0	0.00%	\$0	
	D	State loan programs.	0	0.00%	\$0	
	E	Private student loans made by a bank or lender.	232	17.00%	\$45,576	
	۸:	id to Undergreducto Degree cooking No.	araaidant Alia			
	AI	id to Undergraduate Degree-seeking Nor			itom IId	
		Report numbers and dollar amounts for the	same academic	; year checked in		
16		dicate your institution's policy regarding institutional eking nonresident aliens:	scholarship and	grant aid for unde	rgraduate degree-	
		Institutional pood based exhalambia or great aid is	available			
Х		Institutional need-based scholarship or grant aid is Institutional non-need-based scholarship or grant a Institutional scholarship or grant aid is not available	id is available			
	ali	nstitutional financial aid is available for undergradu ens, provide the number of undergraduate degree- ere awarded need-based or non-need-based aid:			336	
		verage dollar amount of institutional financial aid aw eking nonresident aliens:	arded to undergra	aduate degree-	\$19,609	
	То	⊔ tal dollar amount of institutional financial aid award	ed to undergradua	ate degree-	\$6,588,752	
	se	eking nonresident aliens:				
17		eking nonresident aliens:	t-year financial aid	d applicants must		
17	Ch	neck off all financial aid forms nonresident alien firs Institution's own financial aid form	t-year financial aic	applicants must		
17	Ch	neck off all financial aid forms nonresident alien firs Institution's own financial aid form CSS/Financial Aid PROFILE	t-year financial aic	d applicants must		
17	Ch	neck off all financial aid forms nonresident alien firs Institution's own financial aid form	t-year financial aic	applicants must		
17 X	Ch	neck off all financial aid forms nonresident alien firs Institution's own financial aid form CSS/Financial Aid PROFILE International Student's Financial Aid Application	t-year financial aic	applicants must		

	Dr	ocess for First-Year/Freshman Students				
	PI	ocess for First-fear/Freshman Students	5			
H8	*C	heck off all financial aid forms domestic first-year (f	reshman) financia	al aid applicants m	nust submit:	
			,	••		
		FAFSA				
		Institution's own financial aid form				
		CSS/Financial Aid PROFILE				
		State aid form				
		Noncustodial PROFILE				
x		Business/Farm Supplement Other (specify):				
	Flr	nancial affidavit				
H9	Inc	licate filing dates for first-year (freshman) students:				
		Priority date for filing required financial aid form	November 15th			
			November 15th			
		Deadline for filing required financial aid forms:				
 		No deadline for filing required forms				
<u> </u>		(applications processed on a rolling basis)				
H10	Inc	licate notification dates for first-year (freshman) stu	Idents (answer a r	ar b):	1	
		area to incation dates for inst-year (neshillan) stu	answei a C	лы <u>ј</u> .		
		a) Students notified on or about (date):				
		,				
		b) Students notified on a rolling basis:				
	Х	Yes				
		No				
		If yes, starting date:				
		December 1st				
114.4	Inc	liasta ranku dataa:				
п 1 1		licate reply dates: udents must reply by (date):	May 1st			
		within 2 weeks of notification.	iviay 13t			
	0.					
	Тν	pes of Aid Available				
		ease check off all types of aid available to undergra	duates at vour ins	stitution:		
			,			
H12	LO	ans				
х		Direct Subsidized Stafford Loans				
X		Direct Unsubsidized Stafford Loans				
X		Direct PLUS Loans				
	-	Federal Perkins Loans				
Х		Federal Nursing Loans				
		State Loans				
		College/university loans from institutional funds				
L	(Other (specify):				
<u> </u>	<u> </u>					
142	NIC	ad Record Scholarshing and Crants				<u> </u>
П 13	Ne	ed Based Scholarships and Grants				<u> </u>
Х		Federal Pell	I			
X		SEOG				
X		State scholarships/grants				
Х		Private scholarships				
Х		College/university scholarship or grant aid from ins	titutional funds			
L		United Negro College Fund				
Х		Federal Nursing Scholarship				
	- '	Other (specify):				
H14	Ch	eck off criteria used in awarding institutional aid. C	hack all that analy	/	I	
1114			Non-Need Based	/. Need-Based		<u> </u>
<u> </u>	Ac	ademics	X	X	1	
		umni affiliation				
	Art					
	Ath	nletics	Х			

Job skills			
ROTC			
Leadership			
Minority status			
Music/drama	Х		
Religious affiliation			
State/district residency			
If your institution has recently implemented any major initiative to make your institution more affordable to in replacing loans with grants, or waiving costs for famili please provide details below:			
Are these policies related to the COVID-19 pandemic	?		
 Yes			
No			

I. INSTRUCTIONAL FACULTY AND CLASS SIZE

I-1. Please report the number of instructional faculty members in each category for Fall 2020. Include faculty who are on your institution's payroll on the census date your institution uses for IPEDS/AAUP.

The following definition of full-time instructional faculty is used by the American Association of University Professors (AAUP) in its annual Faculty Compensation Survey (the part time definitions are not used by AAUP). Instructional Faculty is defined as those members of the instructional-research staff whose major regular assignment is instruction, including those with released time for research. Use the chart below to determine inclusions and exclusions:

		Full-time	Part-time
A	Instructional faculty in preclinical and clinical medicine, faculty who are not paid (e.g., those who donate their services or are in the military), or research-only faculty, post-doctoral fellows, or pre-doctoral fellows	Exclude	Include only if they teach one or more non- clinical credit courses
в	Administrative officers with titles such as dean of students, librarian, registrar, coach, and the like, even though they may devote part of their time to classroom instruction and may have faculty status	Exclude	Include if they teach one or more non- clinical credit courses
С	Other administrators/staff who teach one or more non-clinical credit courses even though they do not have faculty status	Exclude	Include
D	Undergraduate or graduate students who assist in the instruction of courses, but have titles such as teaching assistant, teaching fellow, and the like	Exclude	Exclude
Е	Faculty on sabbatical or leave with pay	Include	Exclude
F	Faculty on leave without pay	Exclude	Exclude
G	Replacement faculty for faculty on sabbatical leave or leave with pay	Exclude	Include

Full-time instructional faculty: faculty employed on a full-time basis for instruction (including those with released time for research)

Part-time instructional faculty: Adjuncts and other instructors being paid solely for part-time classroom instruction. Also includes full-time faculty teaching less than two semesters, three quarters, two trimesters, or two four-month sessions. Employees who are not considered full-time instruction faculty but who teach one or more non-clinical credit courses may be counted as part-time faculty.

Minority faculty: includes faculty who designate themselves as Black, non-Hispanic; American Indian or Alaska Native; Asian, Native Hawaiian or other Pacific Islander, or Hispanic.

Doctorate: includes such degrees as Doctor of Philosophy, Doctor of Education, Doctor of Juridical Science, and Doctor of Public Health in any field such as arts, sciences, education, engineering, business, and public administration. Also includes terminal degrees formerly designated as "first professional," including dentistry (DDS or DMD), medicine (MD), optometry (OD), osteopathic medicine (DO), pharmacy (DPharm or BPharm), podiatric medicine (DPM), veterinary medicine (DVM), chiropractic (DC or DCM), or law (JD).

Terminal master's degree: a master's degree that is considered the highest degree in a field: example, M. Arch (in architecture) and MFA (master of fine arts in art or theater).

I-1.			Full-Time	Part-Time	Total
	Α	Total number of instructional faculty	485	818	1303
	В	Total number who are members of minority groups	108	225	333
	С	Total number who are women	274	436	710
	D	Total number who are men	211	382	593
	Е	Total number who are nonresident aliens (international)	58	39	97
	F	Total number with doctorate, or other terminal degree	389	264	653
	G	Total number whose highest degree is a master's but not a terminal master's	60	303	363
	Н	Total number whose highest degree is a bachelor's	18	107	125
	Ι	Total number whose highest degree is unknown or other (Note: I Items f , g , h , and i must sum up to item a .)		144	162
	J	Total number in stand-alone graduate/professional programs in which faculty teach virtually only graduate-level students			

I-2. Student to Faculty Ratio

Report the Fall 2020 ratio of full-time equivalent students (full-time plus 1/3 part time) to full-time equivalent instructional faculty (full time plus 1/3 part time). In the ratio calculations, exclude both faculty and students in stand-alone graduate or professional programs such as medicine, law, veterinary, dentistry, social work, business, or public health in which faculty teach virtually only graduate level

• Do not count undergraduate or graduate student teaching assistants as faculty.

Fall 2020 Student to Faculty ratio	14	to 1	(based on	10805	students
			and	758	faculty).

I-3. Undergraduate Class Size

In the table below, please use the following definitions to report information about the size of classes and class sections offered in the Fall 2020 term.

• Please include classes that have been moved online in response to the COVID-19 pandemic.

Class Sections: A class section is an organized course offered for credit, identified by discipline and number, meeting at a stated time or times in a classroom or similar setting, and not a subsection such as a laboratory or discussion session. Undergraduate class sections are defined as any sections in which at least one degree-seeking undergraduate student is enrolled for credit. Exclude distance learning classes and noncredit classes and individual instruction such as dissertation or thesis research, music instruction, or one-to-one readings. Exclude students in independent study, co-operative programs, internships, foreign language taped tutor sessions, practicums, and all students in one-on-one classes. Each class section should be counted only once and should not be duplicated because of course catalog cross-listings.

Class Subsections: A class subsection includes any subsection of a course, such as laboratory, recitation, and discussion subsections that are supplementary in nature and are scheduled to meet separately from the lecture portion of the course. Undergraduate subsections are defined as any subsections of courses in which degree-seeking undergraduate students enrolled for credit. As above, exclude noncredit classes and individual instruction such as dissertation or thesis research, music instruction, or one-to-one readings. Each class subsection should be counted only once and should not be duplicated because of cross-listings.

Using the above definitions, please report for each of the following class-size intervals the number of *class sections* and *class subsections* offered in Fall 2020. For example, a lecture class with 800 students who met at another time in 40 separate labs with 20 students should be counted once in the "100+" column in the class section column and 40 times under the "20-29" column of the class subsections table.

Number of Class Sections with Undergraduates Enrolled

······································								
	2-9	10-19	20-29	30-39	40-49	50-99	100+	Total
CLASS SECTIONS	71	239	182	35	9	15	2	553
	2-9	10-19	20-29	30-39	40-49	50-99	100+	Total
CLASS SUB- SECTIONS	18	28	9	1				56

Undergraduate Class Size (provide numbers)

J. Disciplinary areas of DEGREES CONFERRED

J1 Degrees conferred between July 1, 2019 and June 30, 2020

For each of the following discipline areas, provide the percentage of diplomas/certificates, associate, and bachelor's degrees awarded. To determine the percentage, use majors, not headcount (e.g., students with one degree but a double major will be represented twice). Calculate the percentage from your institution's IPEDS Completions by using the sum of 1st and 2nd majors for each CIP code as the numerator and the sum of the Grand Total by 1st Majors and the Grand Total by 2nd major as the denominator. If you prefer, you can compute the percentages using 1st majors only.

Category	Diploma/Certificates	Associate	Bachelor's	CIP 2020 Categories to Include
Agriculture				01
Natural resources and conservation	16.00%		0.41%	03
Architecture				04
Area, ethnic, and gender studies			0.16%	05
Communication/journalism			12.27%	09
Communication technologies				10
Computer and information sciences	28.00%	64.29%	6.83%	11
Personal and culinary services				12
Education			2.48%	13
Engineering				14
Engineering technologies	56.00%	21.43%	0.62%	15
Foreign languages, literatures, and linguistics			0.16%	16
Family and consumer sciences				19
Law/legal studies				22
English			1.60%	23
Liberal arts/general studies		14.29%	1.76%	24
Library science				25
Biological/life sciences			2.54%	26
Mathematics and statistics			0.16%	27
Military science and military technologies				28 & 29
Interdisciplinary studies			0.47%	30
Parks and recreation			0.72%	31
Philosophy and religious studies			0.41%	38
Theology and religious vocations				39
Physical sciences			0.21%	40
Science technologies				41
Psychology			2.69%	42
Homeland Security, law enforcement, firefighting, and protective services			3.21%	43
Public administration and social services				44
Social sciences			5.80%	45
Construction trades			0.0070	46
Mechanic and repair technologies				47
Precision production				48
Transportation and materials moving				49
Visual and performing arts	<u> </u>		13.66%	50
Health professions and related programs			17.13%	51
Business/marketing			25.88%	52
History			0.83%	54
Other				-
TOTAL (should = 100%)	100.00%	100.00%	100.00%	

Common Data Set Definitions

• All definitions related to the financial aid section appear at the end of the Definitions document.

• Items preceded by an asterisk (*) represent definitions agreed to among publishers which do not appear on the CDS document but may be present on individual publishers' surveys.

*Academic advisement: Plan under which each student is assigned to a faculty member or a trained adviser, who, through regular meetings, helps the student plan and implement immediate and long-term academic and vocational goals.

Accelerated program: Completion of a college program of study in fewer than the usual number of years, most often by attending summer sessions and carrying extra courses during the regular academic term.

Admitted student: Applicant who is offered admission to a degree-granting program at your institution.

*Adult student services: Admission assistance, support, orientation, and other services expressly for adults who have started college for the first time, or who are re-entering after a lapse of a few years.

American Indian or Alaska Native: A person having origins in any of the original peoples of North and South America (including Central America) and maintaining tribal affiliation or community attachment.

Applicant (first-time, first year): An individual who has fulfilled the institution's requirements to be considered for admission (including payment or waiving of the application fee, if any) and who has been notified of one of the following actions: admission, nonadmission, placement on waiting list, or application withdrawn (by applicant or institution).

Application fee: That amount of money that an institution charges for processing a student's application for acceptance. This amount is *not* creditable toward tuition and required fees, nor is it refundable if the student is not admitted to the institution.

Asian: A person having origins in any of the original peoples of the Far East, Southeast Asia, or the Indian subcontinent, including, for example, Cambodia, China, India, Japan, Korea, Malaysia, Pakistan, the Philippine Islands, Thailand, and Vietnam.

Associate degree: An award that normally requires at least two but less than four years of full-time equivalent college work.

Bachelor's degree: An award (baccalaureate or equivalent degree, as determined by the Secretary of the U.S. Department of Education) that normally requires at least four years but *not* more than five years of full-time equivalent college-level work. This includes ALL bachelor's degrees conferred in a five-year cooperative (work-study plan) program. (A cooperative plan provides for alternate class attendance and employment in business, industry, or government; thus, it allows students to combine actual work experience with their college studies.) Also, it includes bachelor's degrees in which the normal four years of work are completed in three years.

Black or African American: A person having origins in any of the black racial groups of Africa.

Board (charges): Assume average cost for 19 meals per week or the maximum meal plan.

Books and supplies (costs): Average cost of books and supplies. Do not include unusual costs for special groups of students (e.g., engineering or art majors), unless they constitute the majority of students at your institution.

Calendar system: The method by which an institution structures most of its courses for the academic year.

Campus Ministry: Religious student organizations (denominational or nondenominational) devoted to fostering religious life on college campuses. May also refer to Campus Crusade for Christ, an interdenominational Christian organization.

*Career and placement services: A range of services, including (often) the following: coordination of visits of employers to campus; aptitude and vocational testing; interest inventories, personal counseling; help in resume writing, interviewing, launching the job search; listings for those students desiring employment and those seeking permanent positions; establishment of a permanent reference folder; career resource materials.

Carnegie units: One year of study or the equivalent in a secondary school subject.

Certificate: See Postsecondary award, certificate, or diploma.

Class rank: The relative numerical position of a student in his or her graduating class, calculated by the high school on the basis of grade-point average, whether weighted or unweighted.

College-preparatory program: Courses in academic subjects (English, history and social studies, foreign languages, mathematics, science, and the arts) that stress preparation for college or university study.

Common Application: The standard application form distributed by the National Association of Secondary School Principals for a large number of private colleges who are members of the Common Application Group.

*Community service program: Referral center for students wishing to perform volunteer work in the community or participate in volunteer activities coordinated by academic departments.

Commuter: A student who lives off campus in housing that is not owned by, operated by, or affiliated with the college. This category includes students who commute from home and students who have moved to the area to attend college.

Clock hour: A unit of measure that represents an hour of scheduled instruction given to students. Also referred to as contact hour.

Continuous basis (for program enrollment): A calendar system classification that is used by institutions that enroll students at any time during the academic year. For example, a cosmetology school or a word processing school might allow students to enroll and begin studies at various times, with no requirement that classes begin on a certain date.

Cooperative education program: A program that provides for alternate class attendance and employment in business, industry, or government.

Cooperative housing: College-owned, -operated, or -affiliated housing in which students share room and board expenses and participate in household chores to reduce living expenses.

*Counseling service: Activities designed to assist students in making plans and decisions related to their education, career, or personal development.

Credit: Recognition of attendance or performance in an instructional activity (course or program) that can be applied by a recipient toward the requirements for a degree, diploma, certificate, or recognized postsecondary credential.

Credit course: A course that, if successfully completed, can be applied toward the number of courses required for achieving a degree, diploma, certificate, or other recognized postsecondary credential.

Credit hour: A unit of measure representing an hour (50 minutes) of instruction over a 15-week period in a semester or trimester system or a 10-week period in a quarter system. It is applied toward the total number of hours needed for completing the requirements of a degree, diploma, certificate, or recognized postsecondary credential.

Cross-registration: A system whereby students enrolled at one institution may take courses at another institution without having to apply to the second institution.

Deferred admission: The practice of permitting admitted students to postpone enrollment, usually for a period of one academic term or one year.

Degree: An award conferred by a college, university, or other postsecondary education institution as official recognition for the successful completion of a program of studies.

Degree-seeking students: Students enrolled in courses for credit who are recognized by the institution as seeking a degree or recognized postsecondary credential. At the undergraduate level, this is intended to include students enrolled in vocational or occupational programs.

Differs by program (calendar system): A calendar system classification that is used by institutions that have occupational/vocational programs of varying length. These schools may enroll students at specific times depending on the program desired. For example, a school might offer a two-month program in January, March, May, September, and November; and a three-month program in January, April, and October.

Diploma: See Postsecondary award, certificate, or diploma.

Distance learning: An option for earning course credit at off-campus locations via cable television, internet, satellite classes, videotapes, correspondence courses, or other means.

Doctor's degree-research/scholarship: A Ph.D. or other doctor's degree that requires advanced work beyond the master's level, including the preparation and defense of a dissertation based on original research, or the planning and execution of an original project demonstrating substantial artistic or scholarly achievement. Some examples of this type of degree may include Ed.D., D.M.A., D.B.A., D.Sc., D.A., or D.M, and others, as designated by the awarding institution.

Doctor's degree-professional practice: A doctor's degree that is conferred upon completion of a program providing the knowledge and skills for the recognition, credential, or license required for professional practice. The degree is awarded after a period of study such that the total time to the degree, including both pre-professional and professional preparation, equals at least six full-time equivalent academic years. Some of these degrees were formerly classified as "first-professional" and may include: Chiropractic (D.C. or D.C.M.); Dentistry (D.D.S. or D.M.D.); Law (L.L.B. or J.D.); Medicine (M.D.); Optometry (O.D.); Osteopathic Medicine (D.O); Pharmacy (Pharm.D.); Podiatry (D.P.M., Pod.D., D.P.); or, Veterinary Medicine (D.V.M.), and others, as designated by the awarding institution.

Doctor's degree-other: A doctor's degree that does not meet the definition of a doctor's degree - research/scholarship or a doctor's degree - professional practice.

Double major: Program in which students may complete two undergraduate programs of study simultaneously.

Dual enrollment: A program through which high school students may enroll in college courses while still enrolled in high school. Students are not required to apply for admission to the college in order to participate.

Early action plan: An admission plan that allows students to apply and be notified of an admission decision well in advance of the regular notification dates. If admitted, the candidate is not committed to enroll; the student may reply to the offer under the college's regular reply policy.

Early admission: A policy under which students who have not completed high school are admitted and enroll full time in college, usually after completion of their junior year.

Early decision plan: A plan that permits students to apply and be notified of an admission decision (and financial aid offer if applicable) well in advance of the regular notification date. Applicants agree to accept an offer of admission and, if admitted, to withdraw their applications from other colleges. There are three possible decisions for early decision applicants: admitted, denied, or not admitted but forwarded for consideration with the regular applicant pool, without prejudice.

English as a Second Language (ESL): A course of study designed specifically for students whose native language is not English.

Exchange student program-domestic: Any arrangement between a student and a college that permits study for a semester or more at another college in the United States without extending the amount of time required for a degree. See also Study abroad.

External degree program: A program of study in which students earn credits toward a degree through independent study, college courses, proficiency examinations, and personal experience. External degree programs require minimal or no classroom attendance.

Extracurricular activities (as admission factor): Special consideration in the admissions process given for participation in both school and nonschool-related activities of interest to the college, such as clubs, hobbies, student government, athletics, performing arts, etc.

First-time student: A student attending any institution for the first time at the level enrolled. Includes students enrolled in the fall term who attended a postsecondary institution for the first time at the same level in the prior summer term. Also includes students who entered with advanced standing (college credit earned before graduation from high school).

First-time, first-year (freshman) student: A student attending any institution for the first time at the undergraduate level. Includes students enrolled in the fall term who attended college for the first time in the prior summer term. Also includes students who entered with advanced standing (college credits earned before graduation from high school).

First-year student: A student who has completed less than the equivalent of 1 full year of undergraduate work; that is, less than 30 semester hours (in a 120-hour degree program) or less than 900 clock hours.

Freshman: A first-year undergraduate student.

*Freshman/new student orientation: Orientation addressing the academic, social, emotional, and intellectual issues involved in beginning college. May be a few hours or a few days in length; at some colleges, there is a fee.

Full-time student (undergraduate): A student enrolled for 12 or more semester credits, 12 or more quarter credits, or 24 or more clock hours a week each term.

Geographical residence (as admission factor): Special consideration in the admission process given to students from a particular region, state, or country of residence.

Grade-point average (academic high school GPA): The sum of grade points a student has earned in secondary school divided by the number of courses taken. The most common system of assigning numbers to grades counts four points for an A, three points for a B, two points for a C, one point for a D, and no points for an E or F. Unweighted GPA's assign the same weight to each course. Weighting gives students additional points for their grades in advanced or honors courses.

Graduate student: A student who holds a bachelor's or equivalent, and is taking courses at the post-baccalaureate level.

*Health services: Free or low cost on-campus primary and preventive health care available to students.

High school diploma or recognized equivalent: A document certifying the successful completion of a prescribed secondary school program of studies, or the attainment of satisfactory scores on the Tests of General Educational Development (GED), or another state-specified examination.

Hispanic or Latino: A person of Mexican, Puerto Rican, Cuban, South or Central American, or other Spanish culture or origin, regardless of race.

Honors program: Any special program for very able students offering the opportunity for educational enrichment, independent study, acceleration, or some combination of these.

Independent study: Academic work chosen or designed by the student with the approval of the department concerned, under an instructor's supervision, and usually undertaken outside of the regular classroom structure.

In-state tuition: The tuition charged by institutions to those students who meet the state's or institution's residency requirements.

International student: See Nonresident alien.

International student group: Student groups that facilitate cultural dialogue, support a diverse campus, assist international students in acclimation and creating a social network.

Internship: Any short-term, supervised work experience usually related to a student's major field, for which the student earns academic credit. The work can be full- or part-time, on- or off-campus, paid or unpaid.

*Learning center: Center offering assistance through tutors, workshops, computer programs, or audiovisual equipment in reading, writing, math, and skills such as taking notes, managing time, taking tests.

*Legal services: Free or low cost legal advice for a range of issues (personal and other).

Liberal arts/career combination: Program in which a student earns undergraduate degrees in two separate fields, one in a liberal arts major and the other in a professional or specialized major, whether on campus or through cross-registration.

Master's degree: An award that requires the successful completion of a program of study of generally one or two full-time equivalent academic years of work beyond the bachelor's degree. Some of these degrees, such as those in Theology (M.Div., M.H.L./Rav) that were formerly classified as "first-professional", may require more than two full-time equivalent academic years of work.

Minority affiliation (as admission factor): Special consideration in the admission process for members of designated racial/ethnic minority groups.

*Minority student center: Center with programs, activities, and/or services intended to enhance the college experience of students of color.

Model United Nations: A simulation activity focusing on conflict resolution, globalization, and diplomacy. Assuming roles as foreign ambassadors and "delegates," students conduct research, engage in debate, draft resolutions, and may participate in a national Model UN conference.

Native Hawaiian or Other Pacific Islander: A person having origins in any of the original peoples of Hawaii, Guam, Samoa, or other Pacific Islands.

Nonresident alien: A person who is not a citizen or national of the United States and who is in this country on a visa or temporary basis and does not have the right to remain indefinitely.

*On-campus day care: Licensed day care for students' children (usually age 3 and up); usually for a fee.

Open admission: Admission policy under which virtually all secondary school graduates or students with GED equivalency diplomas are admitted without regard to academic record, test scores, or other qualifications.

Other expenses (costs): Include average costs for clothing, laundry, entertainment, medical (if not a required fee), and furnishings.

Out-of-state tuition: The tuition charged by institutions to those students who do not meet the institution's or state's residency requirements.

Part-time student (undergraduate): A student enrolled for fewer than 12 credits per semester or quarter, or fewer than 24 clock hours a week each term.

*Personal counseling: One-on-one or group counseling with trained professionals for students who want to explore personal, educational, or vocational issues.

Post-baccalaureate certificate: An award that requires completion of an organized program of study requiring 18 credit hours beyond the bachelor's; designed for persons who have completed a baccalaureate degree but do not meet the requirements of academic degrees carrying the title of master.

Postsecondary award, certificate, or diploma: Includes the following three IPEDS definitions for postsecondary awards, certificates, and diplomas of varying durations and credit/contact/clock hour requirements:

Less Than 1 Academic Year: Requires completion of an organized program of study at the postsecondary level (below the baccalaureate degree) in less than 1 academic year (2 semesters or 3 quarters) or in less than 900 clock hours by a student enrolled full-time.

At Least 1 But Less Than 2 Academic Years: Requires completion of an organized program of study at the postsecondary level (below the baccalaureate degree) in at least 1 but less than 2 full-time equivalent academic years, or designed for completion in at least 30 but less than 60 credit hours, or in at least 900 but less than 1,800 clock hours.

At Least 2 But Less Than 4 Academic Years: Requires completion of an organized program of study at the postsecondary level (below the baccalaureate degree) in at least 2 but less than 4 full-time equivalent academic years, or designed for completion in at least 60 but less than 120 credit hours, or in at least 1,800 but less than 3,600 clock hours.

Private institution: An educational institution controlled by a private individual(s) or by a nongovernmental agency, usually supported primarily by other than public funds, and operated by other than publicly elected or appointed officials.

Private for-profit institution: A private institution in which the individual(s) or agency in control receives compensation, other than wages, rent, or other expenses for the assumption of risk.

Private nonprofit institution: A private institution in which the individual(s) or agency in control receives no compensation, other than wages, rent, or other expenses for the assumption of risk. These include both independent nonprofit schools and those affiliated with a religious organization.

Proprietary institution: See Private for-profit institution.

Public institution: An educational institution whose programs and activities are operated by publicly elected or appointed school officials, and which is supported primarily by public funds.

Quarter calendar system: A calendar system in which the academic year consists of three sessions called quarters of about 12 weeks each. The range may be from 10 to 15 weeks. There may be an additional quarter in the summer.

Race/ethnicity: Category used to describe groups to which individuals belong, identify with, or belong in the eyes of the community. The categories do not denote scientific definitions of anthropological origins. A person may be counted in only one group.

Race/ethnicity unknown: Category used to classify students or employees whose race/ethnicity is not known and whom institutions are unable to place in one of the specified racial/ethnic categories.

Recognized Postsecondary Credential: Includes both Title IV eligible degrees, certificates, and other recognized postsecondary credentials. Any credential that is received after completion of a program that is eligible for Title IV federal student aid. Credentials that are awarded to recognize an individual's attainment of measurable technical or industry/occupational skills necessary to obtain employment or advance within an industry occupation. (Generally based on standards developed or endorsed by employers or industry associations).

Religious affiliation/commitment (as admission factor): Special consideration given in the admission process for affiliation with a certain church or faith/religion, commitment to a religious vocation, or observance of certain religious tenets/lifestyle.

*Religious counseling: One-on-one or group counseling with trained professionals for students who want to explore religious problems or issues.

*Remedial services: Instructional courses designed for students deficient in the general competencies necessary for a regular postsecondary curriculum and educational setting.

Required fees: Fixed sum charged to students for items not covered by tuition and required of such a large proportion of all students that the student who does NOT pay is the exception. Do not include application fees or optional fees such as lab fees or parking fees.

Resident alien or other eligible non-citizen: A person who is not a citizen or national of the United States and who has been admitted as a legal immigrant for the purpose of obtaining permanent resident alien status (and who holds either an alien registration card [Form I-551 or I-151], a Temporary Resident Card [Form I-688], or an Arrival-Departure Record [Form I-94] with a notation that conveys legal immigrant status, such as Section 207 Refugee, Section 208 Asylee, Conditional Entrant Parolee or Cuban-Haitian).

Room and board (charges)—on campus: Assume double occupancy in institutional housing and 19 meals per week (or maximum meal plan).

Secondary school record (as admission factor): Information maintained by the secondary school that may include such things as the student's high school transcript, class rank, GPA, and teacher and counselor recommendations.

Semester calendar system: A calendar system that consists of two semesters during the academic year with about 16 weeks for each semester of instruction. There may be an additional summer session.

Student-designed major: A program of study based on individual interests, designed with the assistance of an adviser.

Study abroad: Any arrangement by which a student completes part of the college program studying in another country. Can be at a campus abroad or through a cooperative agreement with some other U.S. college or an institution of another country.

*Summer session: A summer session is shorter than a regular semester and not considered part of the academic year. It is not the third term of an institution operating on a trimester system or the fourth term of an institution operating on a quarter calendar system. The institution may have 2 or more sessions occurring in the summer months. Some schools, such as vocational and beauty schools, have year-round classes with no separate summer session.

Talent/ability (as admission factor): Special consideration given to students with demonstrated talent/abilities in areas of interest to the institution (e.g., sports, the arts, languages, etc.).

Teacher certification program: Program designed to prepare students to meet the requirements for certification as teachers in elementary, middle/junior high, and secondary schools.

Transfer applicant: An individual who has fulfilled the institution's requirements to be considered for admission (including payment or waiving of the application fee, if any) and who has previously attended another college or university and earned college-level credit.

Transfer student: A student entering the institution for the first time but known to have previously attended a postsecondary institution at the same level (e.g., undergraduate). The student may transfer with or without credit.

Transportation (costs): Assume two round trips to student's hometown per year for students in institutional housing or daily travel to and from your institution for commuter students.

Trimester calendar system: An academic year consisting of 3 terms of about 15 weeks each.

Tuition: Amount of money charged to students for instructional services. Tuition may be charged per term, per course, or per credit.

*Tutoring: May range from one-on-one tutoring in specific subjects to tutoring in an area such as math, reading, or writing. Most tutors are college students; at some colleges, they are specially trained and certified.

Unit: a standard of measurement representing hours of academic instruction (e.g., semester credit, quarter credit, clock hour). Undergraduate: A student enrolled in a four- or five-year bachelor's degree program, an associate degree program, or a vocational or technical program below the baccalaureate.

*Veteran's counseling: Helps veterans and their dependents obtain benefits for their selected program and provides certifications to the Veteran's Administration. May also provide personal counseling on the transition from the military to a civilian life.

*Visually impaired: Any person whose sight loss is not correctable and is sufficiently severe as to adversely affect educational performance.

Volunteer work (as admission factor): Special consideration given to students for activity done on a volunteer basis (e.g., tutoring, hospital care, working with the elderly or disabled) as a service to the community or the public in general.

Wait list: List of students who meet the admission requirements but will only be offered a place in the class if space becomes available.

Weekend college: A program that allows students to take a complete course of study and attend classes only on weekends.

White: A person having origins in any of the original peoples of Europe, the Middle East, or North Africa.

*Women's center: Center with programs, academic activities, and/or services intended to promote an understanding of the evolving roles of women.

Work experience (as admission factor): Special consideration given to students who have been employed prior to application, whether for relevance to major, demonstration of employment-related skills, or as explanation of student's academic and extracurricular record.

Financial Aid Definitions

External scholarships and grants: Scholarships and grants received from outside (private) sources that students bring with them (e.g., Kiwanis, National Merit scholarships). The institution may process paperwork to receive the dollars, but it has no role in determining the recipient or the dollar amount awarded.

Financial aid applicant: Any applicant who submits any one of the institutionally required financial aid applications/forms, such as the FAFSA.

Indebtedness: Aggregate dollar amount borrowed through any loan program (federal, state, subsidized, unsubsidized, private, etc.; excluding parent loans) while the student was enrolled at an institution. Student loans co-signed by a parent are assumed to be the responsibility of the student and **should** be included.

Institutional scholarships and grants: Endowed scholarships, annual gifts and tuition funded grants for which the institution determines the recipient.

Financial need: As determined by your institution using the federal methodology and/or your institution's own standards.

Need-based aid: College-funded or college-administered award from institutional, state, federal, or other sources for which a student must have financial need to qualify. This includes both institutional and non-institutional student aid (grants, jobs, and loans).

Need-based scholarship or grant aid: Scholarships and grants from institutional, state, federal, or other sources for which a student must have financial need to qualify.

Need-based self-help aid: Loans and jobs from institutional, state, federal, or other sources for which a student must demonstrate financial need to qualify.

Non-need-based scholarship or grant aid: Scholarships and grants, gifts, or merit-based aid from institutional, state, federal, or other sources (including unrestricted funds or gifts and endowment income) awarded solely on the basis of academic achievement, merit, or any other non-need-based reason. When reporting questions H1 and H2, non-need-based aid that is used to meet need should be counted as need-based aid.

Note: Suggested order of precedence for counting non-need money as need-based:

- 1. Non-need institutional grants
- 2. Non-need tuition waivers
- 3. Non-need athletic awards
- 4. Non-need federal grants
- 5. Non-need state grants
- 6. Non-need outside grants
- 7. Non-need student loans
- 8. Non-need parent loans
- 9. Non-need work

Non-need-based self-help aid: Loans and jobs from institutional, state, or other sources for which a student need not demonstrate financial need to qualify.

Work study and employment: Federal and state work study aid, and any employment packaged by your institution in financial aid awards.